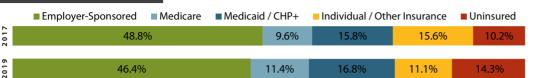
## COLORADO HEALTH ACCESS SURVEY 2019

**COLORADO HEALTH INSTITUTE** 

#### **HEALTH STATISTICS REGION (HSR) 12**

Eagle, Garfield, Grand, Pitkin, and Summit County





### Lost, switched, or gained coverage in the past 12 months\*



#### **SOCIAL FACTORS**



**12.8**%

### Ate less than they should due to lack of money

Lowest HSR: 2.4% Highest HSR: 19.1%



# Were concerned about having stable housing within the next two months

Lowest HSR: 3.5% Highest HSR: 14.5%



20.0%

#### Were sometimes or often treated unfairly while getting medical care (lifetime)\*\*\*

Lowest HSR: 7.5% Highest HSR: 28.2%

## Of those who were sometimes or often treated unfairly...

71.7%

experienced stress as a result of unfair treatment in a clinical setting \*\*\*

Lowest HSR: 64.7%

Highest HSR: 87.4%

\*\*\* Asked of those 18 years of age or older

#### **AFFORDABILITY**



34.8%

Had a surprise medical bill in the past 12 months

Lowest HSR: 23.5% Highest HSR: 34.8%



22.3%

#### Had problems paying medical bills in the past 12 months

Lowest HSR: 12.1% Highest HSR: 29.7%

#### **ACCESS TO CARE**

Usual Source of Care and Health Care Utilization in the Past 12 Months



### Had a usual source of care

Lowest HSR: 83.5% Highest HSR: 94.4%



## Visited a general doctor

Lowest HSR: 69.5% Highest HSR: 86.6%



Visited a specialist

Lowest HSR: 30.8% Highest HSR: 51.7%



#### Visited the emergency room

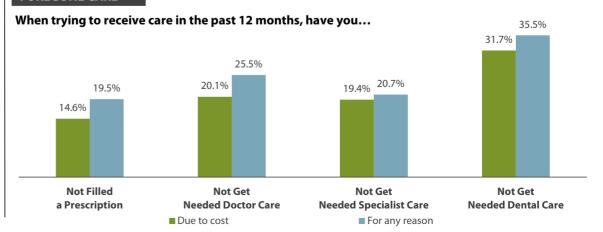
Lowest HSR: 13.4% Highest HSR: 28.5%

#### **BARRIERS TO CARE**

In the past 12 months	2013	2015	2017	2019
You couldn't get an appointment as soon as you needed one	15.6%	18.5%	17.9%	17.9%
The doctor's office wasn't accepting patients with your type of insurance**	8.7%	8.5%	11.3%	10.0%
The doctor's office wasn't accepting new patients	6.0%	4.1%	4.6%	5.2%

<sup>\*\*</sup> Asked of currently insured

#### **FOREGONE CARE**



### COLORADO HEALTH ACCESS SURVEY 2019

COLORADO HEALTH INSTITUTE

### **HEALTH STATISTICS REGION (HSR) 12**

Eagle, Garfield, Grand, Pitkin, and Summit County

#### **HEALTH STATUS**

10.9%

Of Coloradans report poor general health

Lowest HSR: 10.7% Highest HSR: 28.4%

19.4%

#### Of Coloradans report poor oral health

Lowest HSR: 9.8% Highest HSR: 31.1%

**15.3%** 

Of Coloradans (ages 5+) report poor mental health

> Lowest HSR: 8.5% Highest HSR: 20.3%





#### MENTAL HEALTH

12.4%

Did not get needed mental health care in the past 12 months

> Lowest HSR: 5.4% Highest HSR: 17.7%

> > 16.1%

Talked with a general doctor about their mental health

> Lowest HSR: 11.6% Highest HSR: 25.7%



11.6%

Talked with a mental health provider about their mental health

> Lowest HSR: 9.5% Highest HSR: 23.4%

#### **ORAL HEALTH**

60.0%

#### Has dental insurance

Lowest HSR: 59.1% Highest HSR: 85.6%

71.7%

#### Visited a dentist in the past 12 months

Lowest HSR: 58.6% Highest HSR: 87%



#### **SUBSTANCE USE**

Have you, a loved one, or a close friend ever...

Taken a prescription painkiller without a

prescription\*

Been addicted to prescription painkillers or heroin\*

Been addicted to alcohol or druas other than prescription painkillers or

heroin\*

\* Asked of those 18 years of age or older

COLORADO TRUST The Colorado
A Health Equity Foundation Health Foundation

23.6%

Lowest HSR: 11.7%

Highest HSR: 35%

10.8%

Lowest HSR: 5%

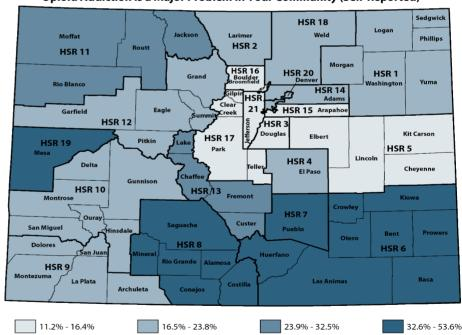
Highest HSR: 20.4%

30.5%

Lowest HSR: 15.6%

Highest HSR: 34.1%

#### Opioid Addiction Is a Major Problem in Your Community (Self-Reported)



The CHAS is primarily funded by The Colorado Trust and The Colorado Health Foundation. Special thanks also to the the Colorado Office of Behavioral Health and the Colorado **Department of Health Care Policy and Financing** for sponsorship of items on the 2019 survey.

#### Download profiles for all 21 Health Statistics Regions and the State of Colorado at colo.health/CHAS



The Colorado Health Institute is a trusted source of independent and objective health information, data, and analysis for the state's leaders. CHI has served the state in this capacity since 2002. The Colorado Health Access Survey is the premier source of information on health insurance coverage, access to health care, and use of health care services in Colorado.

303 E. 17th Ave., Suite 930, Denver, CO 80203 • 303.831.4200 • coloradohealthinstitute.org

Contact: Eli Boone, Research Analyst, at 720.975.9250 or BooneE@coloradohealthinstitute.org