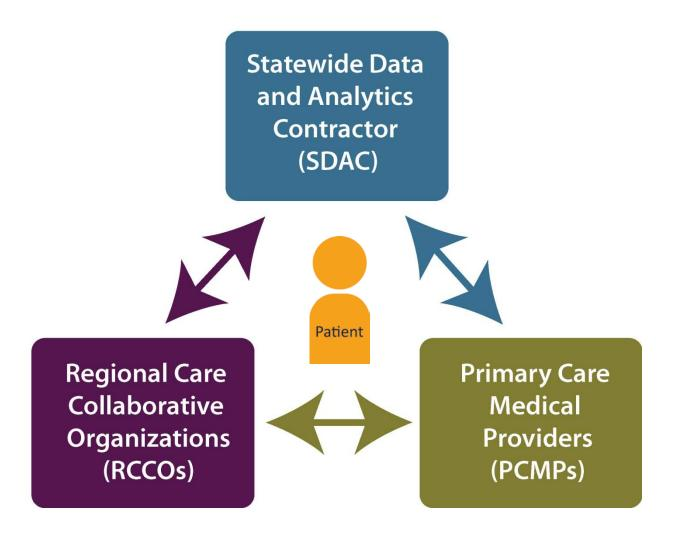


Examining the Past, Looking to the Future

January 10, 2013



Colorado's ACC Model



SNAC Lab Objectives

- Leverage our collective focus on vulnerable populations
- Provide a forum for opportunities and lessons learned
- Develop a shared body of evidence

Today's Focus

Past



Present



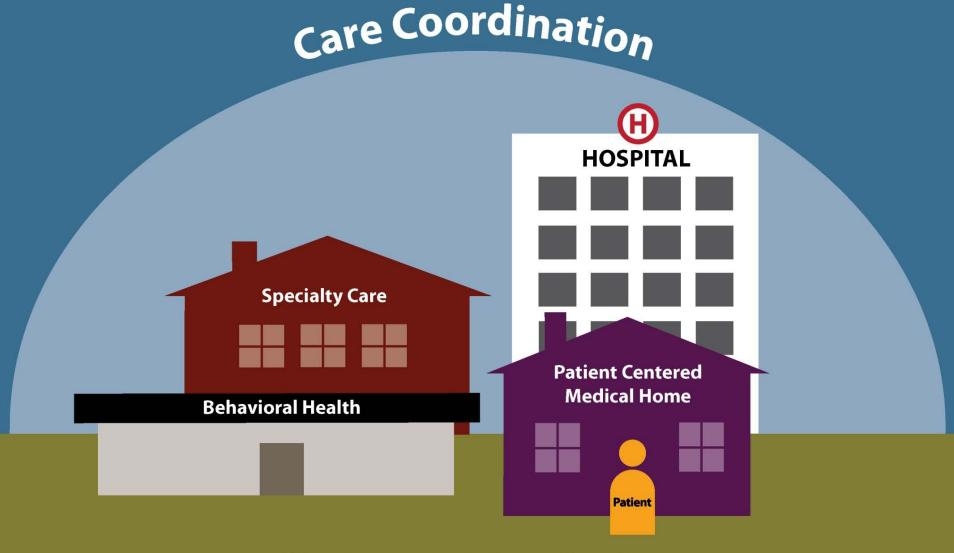
Future

- 1. Where we are: RCCOs and providers have harnessed data but challenges remain.
- 2. Looking back: Initial findings point in the right direction but the jury is still out.
- 3. Looking ahead: What's on the horizon (for ACC and SNAC)?



Power and Pitfall: Leveraging Data in the ACC

How Accountable Care Works



Data and Analytics

Data in the ACC: A Primer

- SDAC = State Data and Analytics Contractor (TREO Solutions)
- Dashboard = Web-based interface for viewing a number of Medicaid claims-based metrics
- Metrics include:
 - Total cost of care
 - Potentially preventable events
 - Utilization
 - Key Performance Indicators (rates of hospital readmissions, ED visits, high-cost imaging)

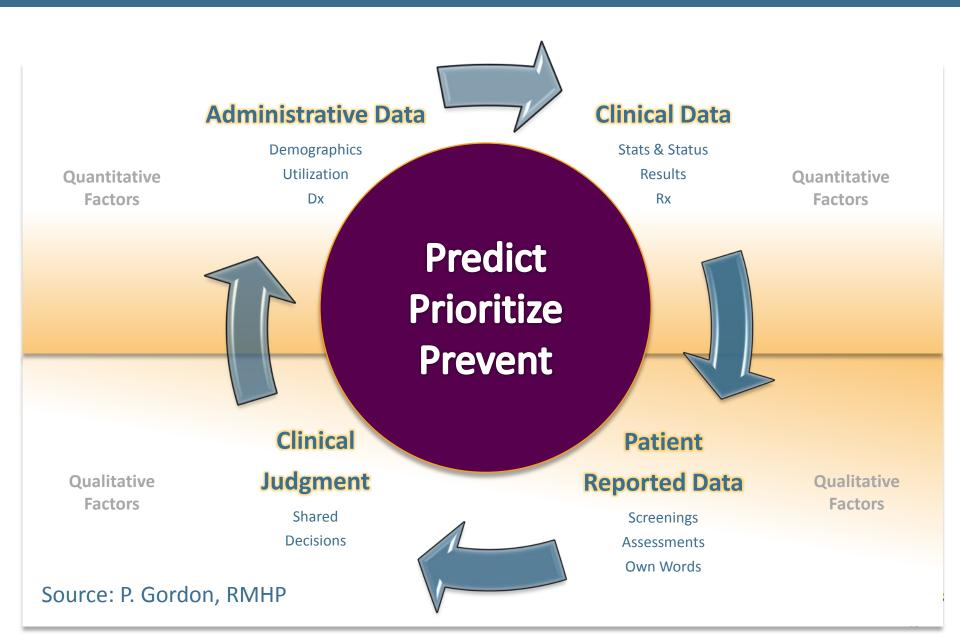


Case Study: Mountain Family Health Centers



Photo: Brian Clark

Population Health Management: The Three Ps



Data and the ACC: Questions

- What are the promises and challenges of SDAC data?
- Which data sources augment SDAC data?
- Consider other indicators or data sources?
- How to measure quality?



Looking Back: What the Initial Data Tell Us

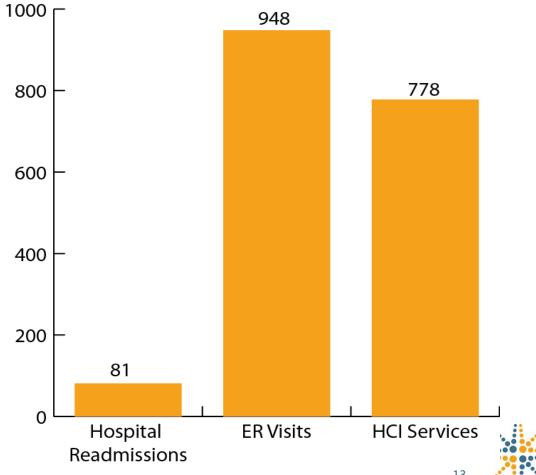
Preliminary Analysis: ACC Cost Savings

- Estimated gross savings: Between \$9 million and \$30 million
- Administrative costs: About \$18 million
- HCPF estimate of net savings: About \$3 million (FY 2011-12)

Preliminary Analysis: Key Performance Indicators

- Positive but limited
- Results on use of expensive services
- Short-term and long-term monitoring

Estimated number of high-cost services avoided among ACC enrollees, FY2010-11 to FY 2011-12



Hearing from You

- What are two or three biggest questions that you want answered?
- How would you measure success?
- What the key issues for 2013?



Looking Ahead (Part One): CAHPS Medicaid Expansion HB12-1281

Assessing the Patient Experience

- Still early; focus on implementation, indicators
- Lack of good measures
- Grant to collect Consumer Healthcare
 Providers and Systems (CAHPS) survey
 - By RCCO
 - For comparison with regular Fee-For-Service
 Medicaid



Medicaid Expansion: Governor's Projections

Total cost (state and federal) 2013-2022: \$13.5 billion State cost of \$1.4 billion (270,200 new enrollees):

- \$1.3 billion to expand under existing state expansion mechanism (220,300 Coloradans)
- \$128 million to expand Medicaid under ACA (59,500)
- No expected impact on general fund through savings and other public funding
- ACC/Payment system reform: Savings of \$86 million

Source: HCPF (Jan 2013). Expanding Colorado Medicaid: Caseload and Cost Projections. http://www.colorado.gov/cs/Satellite/HCPF/HCPF/1251573887522



Looking Ahead (Part Two): What's in Store for the SNAC?

SNAC Labs: Year in Review

- SNAC Lab Topics 2012-13:
 - ACC 101
 - Care coordination models
 - Organizational DNA
 - Integration of oral health care
 - Patient experience of care
 - Safety net perspectives on the ACC
 - HB12-1281 strategies and opportunities
 - The data story



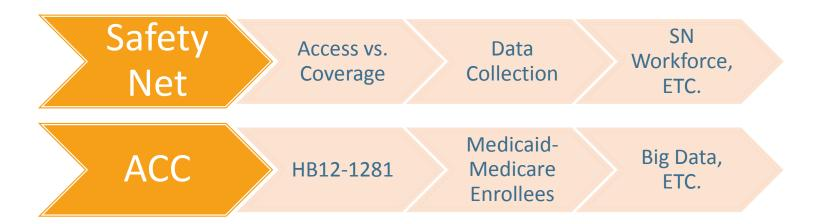
Questions and a Proposal

- Dissemination?
- In what ways can CHI inform the discussion around the ACC?
 - Other safety net issues?
- What are the burning ACC questions?
- What about the learning lab format have you liked? What needs improving?

Some Options for the SNAC



OR







Jeff Bontrager

720.382.7075

bontragerj@coloradohealthinstitute.org